Netflow

Based on SROC class given by Hervey Allen, Chris Evans, and Phil Regnauld 2009 Santiago, Chile













Overview

- Netflow
 - What it is and how it works
 - Uses and Applications
- Vendor Configurations/ Implementation
 - Cisco and Juniper
- Flow-tools
 - Architectural issues
 - Software, tools etc
- More Discussion / Lab Demonstration


Network Flows

- Packets or frames that have a common attribute.
- Creation and expiration policy what conditions start and stop a flow.
- Counters packets, bytes, time.
- Routing information AS, network mask, interfaces.

Network Flows

- Unidirectional or bidirectional.
- Bidirectional flows can contain other information such as round trip time, TCP behavior.
- Application flows look past the headers to classify packets by their contents.
- Aggregated flows flows of flows.

Unidirectional Flow with Source/Destination IP Key

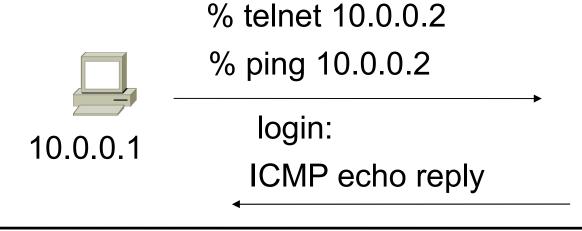


		Active Flows
Flow Sou	urce IP	Destination IP
1 10.0.0	.1 ′	10.0.0.2

10.0.0.1

10.0.0.2

Unidirectional Flow with Source/Destination IP Key

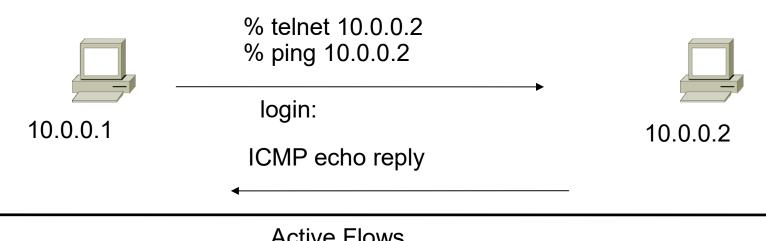




Active Flows

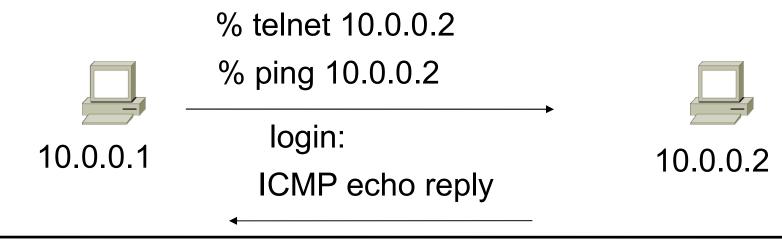
ľ	Flow	Source IP	Destination IP
1	10.	0.0.1	10.0.0.2
2	10.	0.0.2	10.0.0.1

Unidirectional Flow with IP, Port, Protocol Key



		Active Flows			
Flow S	ource IP	Destination IP	prot	srcPort	dstPort
2 10	0.0.0.1 0.0.0.2 0.0.0.1 0.0.0.2	10.0.0.2 10.0.0.1 10.0.0.2 10.0.0.1	TCP TCP ICMP ICMP	32000 23 0 0	23 32000 0 0

Bidirectional Flow with IP, Port, Protocol Key



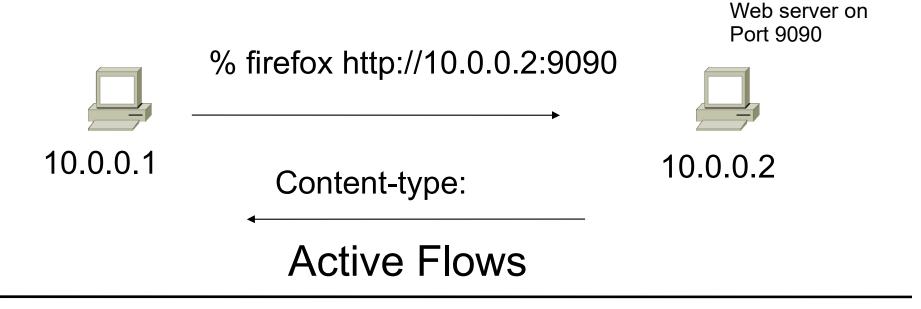
Active Flores

	Active Flows			
Flow	/ Source IP	Destination IP	prot srcPort	dstPort
	1 10.0.0.1	10.0.0.2	TCP 32000	23
	2 10.0.0.1	10.0.0.2	ICMP 0	0

Application Flow

Flow Source IP

10.0.0.1



Application

Destination IP

10.0.0.2

Aggregated Flow

Main Active flow table

Flo	ow Source IP	Destination IP	prot	srcPort	dstPort
1	10.0.0.1	10.0.0.2	TCP	32000	23
2	10.0.0.2	10.0.0.1	TCP	23	32000
3	10.0.0.1	10.0.0.2	ICMP	0	0
4	10.0.0.2	10.0.0.1	ICMP	0	0

	Source/Destination IP Aggregation Source IP Destination IP		
_	10.0.0.1 10.0.0.2	10.0.0.2 10.0.0.1	

Working with Flows

- Generating and Viewing Flows
- Exporting Flows from devices
 - Types of flows
 - Sampling rates
- Collecting it
 - Tools to Collect Flows Flow-tools
- Analyzing it
 - More tools available, can write your own

Flow Descriptors

- A Key with more elements will generate more flows.
- Greater number of flows leads to more post processing time to generate reports, more memory and CPU requirements for device generating flows.
- Depends on application. Traffic engineering vs. intrusion detection.

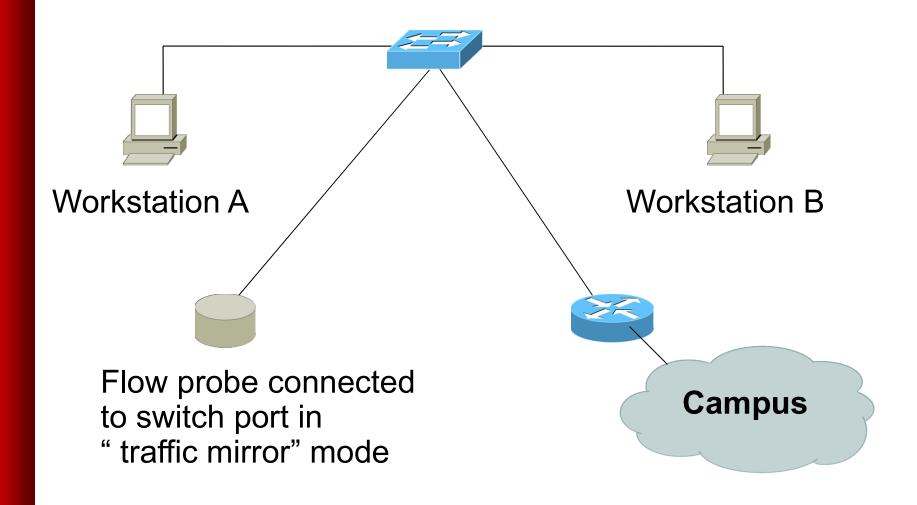
Flow Accounting

- Accounting information accumulated with flows.
- Packets, Bytes, Start Time, End Time.
- Network routing information masks and autonomous system number.

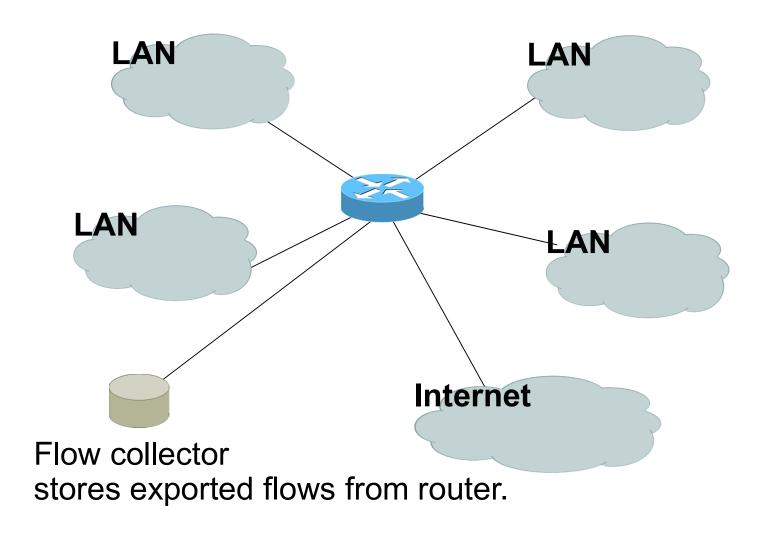
Flow Generation/Collection

- Passive monitor
 - A passive monitor (usually a unix host) receives all data and generates flows.
 - Resource intensive, newer investments needed
- Router or other existing network device.
 - Router or other existing devices like switch, generate flows.
 - Sampling is possible
 - Nothing new needed

Passive Monitor Collection



Router Collection



Passive Monitor

- Directly connected to a LAN segment via a switch port in "mirror" mode, optical splitter, or repeated segment.
- Generate flows for all local LAN traffic.
- Must have an interface or monitor deployed on each LAN segment.
- Support for more detailed flows bidirectional and application.

Router Collection

- Router will generate flows for traffic that is directed to the router.
- Flows are not generated for local LAN traffic.
- Limited to "simple" flow criteria (packet headers).
- Generally easier to deploy no new equipment.

Vendor implementations

Cisco NetFlow

- Unidirectional flows.
- IPv4 unicast and multicast.
- Aggregated and unaggregated.
- Flows exported via UDP.
- Supported on IOS and CatOS platforms.
- Catalyst NetFlow is different implementation.

Cisco NetFlow Versions

- 4 Unaggregated types (1,5,6,7).
- 14 Aggregated types (8.x, 9).
- Each version has its own packet format.
- Version 1 does not have sequence numbers no way to detect lost flows.
- The "version" defines what type of data is in the flow.
- Some versions specific to Catalyst platform.

- Key fields: Source/Destination IP, Source/Destination Port, IP Protocol, ToS, Input interface.
- Accounting: Packets, Octets, Start/End time, Output interface
- Other: Bitwise OR of TCP flags.

- Key fields: Source/Destination IP, Source/Destination Port, IP Protocol, ToS, Input interface.
- Accounting: Packets, Octets, Start/End time, Output interface.
- Other: Bitwise OR of TCP flags, Source/Destination AS and IP Mask.
- Packet format adds sequence numbers for detecting lost exports.

- Aggregated v5 flows.
- Not all flow types available on all equipments
- Much less data to post process, but loses fine granularity of v5 – no IP addresses.

- AS
- Protocol/Port
- Source Prefix
- Destination Prefix
- Prefix
- Destination
- Source/Destination
- Full Flow

- ToS/AS
- ToS/Protocol/Port
- ToS/Source Prefix
- ToS/Destination Prefix
- Tos/Source/Destination Prefix
- ToS/Prefix/Port

- Record formats are defined using templates.
- Template descriptions are communicated from the router to the NetFlow Collection Engine.
- Flow records are sent from the router to the NetFlow Collection Engine with minimal template information so that the NetFlow Collection Engine can relate the records to the appropriate template.
- Version 9 is independent of the underlying transport (UDP, TCP, SCTP, and so on).

NetFlow Packet Format

- Common header among export versions.
- All but v1 have a sequence number.
- Version specific data field where N records of data type are exported.
- N is determined by the size of the flow definition. Packet size is kept under ~1480 bytes. No fragmentation on Ethernet.

NetFlow v5 Packet Example

IP/UDP packet

NetFlow v5 header

v5 record

. . .

. . .

v5 record

NetFlow v5 Packet (Header)

```
struct ftpdu v5 {
 /* 24 byte header */
                        /* 5 */
 u int16 version;
 u int16 count;
                        /* The number of records in the PDU */
 u int32 sysUpTime;
                        /* Current time in millisecs since router booted */
 u int32 unix secs;
                        /* Current seconds since 0000 UTC 1970 */
 u int32 unix nsecs;
                         /* Residual nanoseconds since 0000 UTC 1970 */
 u int32 flow sequence; /* Seq counter of total flows seen */
                        /* Type of flow switching engine (RP, VIP, etc.) */
 u int8 engine type;
                         /* Slot number of the flow switching engine */
 u int8 engine id;
 u int16 reserved;
```

NetFlow v5 Packet (Records)

```
/* 48 byte payload */
 struct ftrec v5 {
                     /* Source IP Address */
   u int32 srcaddr;
                      /* Destination IP Address */
   u int32 dstaddr;
   u int32 nexthop;
                      /* Next hop router's IP Address */
   u int16 input;
                      /* Input interface index */
                       /* Output interface index */
   u int16 output;
   u int32 dPkts;
                      /* Packets sent in Duration */
                      /* Octets sent in Duration. */
   u int32 dOctets;
   u int32 First;
                       /* SysUptime at start of flow */
                      /* and of last packet of flow */
   u int32 Last;
                      /* TCP/UDP source port number or equivalent */
   u int16 srcport;
                      /* TCP/UDP destination port number or equiv */
   u int16 dstport;
   u int8 pad;
   u int8 tcp flags; /* Cumulative OR of tcp flags */
   u int8 prot;
                      /* IP protocol, e.g., 6=TCP, 17=UDP, ... */
                       /* IP Type-of-Service */
   u_int8 tos;
                       /* originating AS of source address */
   u int16 src as;
                     /* originating AS of destination address */
   u int16 dst as;
   u int8 src mask;
                      /* source address prefix mask bits */
                       /* destination address prefix mask bits */
   u int8 dst mask;
   u int16 drops;
 } records[FT PDU V5 MAXFLOWS];
};
```

NetFlow v8 Packet Example (AS Aggregation)

IP/UDP packet

NetFlow v8 header

v8 record

. . .

- - -

v8 record

NetFlow v8 AS agg. Packet

```
struct ftpdu v8 1 {
 /* 28 byte header */
                        /* 8 */
 u int16 version;
                        /* The number of records in the PDU */
 u_int16 count;
 u int32 sysUpTime;
                        /* Current time in millisecs since router booted */
 u int32 unix secs;
                       /* Current seconds since 0000 UTC 1970 */
 u int32 unix nsecs;
                       /* Residual nanoseconds since 0000 UTC 1970 */
 u int32 flow sequence; /* Seq counter of total flows seen */
 u int8 engine type;
                        /* Type of flow switching engine (RP, VIP, etc.) */
                        /* Slot number of the flow switching engine */
 u int8 engine id;
 u int8 aggregation;
                        /* Aggregation method being used */
 u int8 agg version;
                        /* Version of the aggregation export */
 u int32 reserved;
 /\overline{*} 28 byte payload */
 struct ftrec v8 1 {
   u int32 dFlows;
                       /* Number of flows */
                       /* Packets sent in duration */
   u int32 dPkts;
   u int32 dOctets; /* Octets sent in duration */
                        /* SysUpTime at start of flow */
   u int32 First;
   u int32 Last;
                       /* and of last packet of flow */
                       /* originating AS of source address */
   u int16 src as;
   u int16 dst as;
                        /* originating AS of destination address */
   u int16 input;
                        /* input interface index */
   u_int16 output;
                       /* output interface index */
 } records[FT PDU V8 1 MAXFLOWS];
};
```

Cisco IOS Configuration

- Configured on each input interface.
- Define the version.
- Define the IP address of the collector (where to send the flows).
- Optionally enable aggregation tables.
- Optionally configure flow timeout and main (v5) flow table size.
- Optionally configure sample rate.

Cisco IOS Configuration

```
interface FastEthernet0/0
 description Access to backbone
 ip address 169.223.128.2 255.255.252.0
 ip route-cache flow
 duplex auto
 speed auto
interface FastEthernet0/1
 description Access to local net
 ip address 169.223.140.254 255.255.255.192
 ip route-cache flow
 duplex auto
 speed auto
ip flow-export version 5
ip flow-export destination 169.223.140.130 5004
ip flow top-talkers
  top 10
  sort-by bytes
```

Cisco IOS Configuration

Change in command in newer IOS

```
interface FastEthernet0/0
ip route-cache flow    ! Prior to IOS 12.4
ip flow [ingress|egress] ! From IOS 12.4
```

- If CEF is not configured on the router, this turns off the existing switching path on the router and enables NetFlow switching (basically modified optimum switching).
- If CEF is configured on the router, NetFlow simply becomes a "flow information gatherer" and feature accelerator—CEF remains operational as the underlying switching process

```
gw-169-223-2-0#sh ip flow export
Flow export v5 is enabled for main cache
Export source and destination details :
VRF ID : Default
   Destination(1)   169.223.2.2 (5004)
Version 5 flow records
55074 flows exported in 3348 udp datagrams
0 flows failed due to lack of export packet
0 export packets were sent up to process level
0 export packets were dropped due to no fib
0 export packets were dropped due to adjacency issues
0 export packets were dropped due to fragmentation failures
0 export packets were dropped due to encapsulation fixup failures
```

```
w-169-223-2-0#sh ip cache flow
P packet size distribution (3689551 total packets):
           96 128 160 192 224 256 288 320 352 384 416 448 480
  1-32
  512 544 576 1024 1536 2048 2560 3072 3584 4096 4608
  IP Flow Switching Cache, 278544 bytes
 26 active, 4070 inactive, 55206 added
 1430681 ager polls, 0 flow alloc failures
 Active flows timeout in 30 minutes
 Inactive flows timeout in 15 seconds
IP Sub Flow Cache, 25800 bytes
 26 active, 998 inactive, 55154 added, 55154 added to flow
 0 alloc failures, 0 force free
 1 chunk, 2 chunks added
 last clearing of statistics never
```

Protocol	Total	Flows	Packets	Bytes	Packets Act		
	Flows	/Sec		/Pkt			
TCP-Telnet	3357	0.0	35		1.3		
TCP-FTP	128	0.0	19	97	0.0		
TCP-FTPD	128	0.0	105	771	0.1		
TCP-WWW	13462	0.1	125	962			
TCP-X	269	0.0	1	40			
TCP-other	9107	0.1	154	62	16.1		
UDP-DNS	2248	0.0	1	73	0.0		
UDP-NTP	3132	0.0	1	76	0.0		
UDP-TFTP	24	0.0	6	49	0.0		
UDP-Frag	6	0.0	1	32	0.0		
UDP-other	6700	0.0	9	104	0.7		
ICMP	16661	0.1	23	87	4.5		
Total:	55222	0.6	66	480	42.3		
SrcIf	SrcIPaddress	s Dstl	Ιf	DstIPaddress			
Fa0/1	169.223.2.19	5 Fa0					
Fa0/1	169.223.2.19	5 Fa0	0	218.	185.127.204		
Fa0/1	169.223.2.2	Fa0,	0	169.	223.15.102		
Fa0/1	169.223.2.2	-		169.	169.223.2.1		
Fa0/1	169.223.2.19	5 Fa0	0	202.	128.31.179		
			1 -				

- ip flow-top-talkers
- top 10
- sort-by bytes
- gw-169-223-2-0#sh ip flow top-talkers

•	SrcIf	SrcIPaddress	DstIf	DstIPaddress	Pr	SrcP	DstP
	Bytes						
•	Fa0/1	169.223.2.2	Fa0/0	169.223.11.33	06	0050	0B64
	3444K						
•	Fa0/1	169.223.2.2	Fa0/0	169.223.11.33	06	0050	0B12
	3181K						
•	Fa0/0	169.223.11.33	Fa0/1	169.223.2.2	06	0B12	0050
	56K						
•	Fa0/0	169.223.11.33	Fa0/1	169.223.2.2	06	0B64	0050
	55K						
•	Fa0/1	169.223.2.2	Local	169.223.2.1	01	0000	0303
	18K						
•	Fa0/1	169.223.2.130	Fa0/0	64.18.197.134	06	9C45	0050
	15K						
•	Fa0/1	169.223.2.130	Fa0/0	64.18.197.134	06	9C44	0050
	12K						
•	Fa0/0	213.144.138.195	Fa0/1	169.223.2.130	06	01BB	DC31
	7167						
•	Fa0/0	169.223.15.102	Fa0/1	169.223.2.2	06	C917	0016
	2736						

Cisco command summary

- Enable CEF
 - ip cef this is the default nowadays
- Enable flow on each interface

```
ip route-cache flow OR
ip flow ingress
ip flow egress
```

- View flows
 - show ip cache flow
 - show ip flow top-talkers

Cisco Command Summary

Exporting Flows to a collector

```
ip flow-export version 5 [origin-as|peer-as]
ip flow-export destination x.x.x.x <udp-port>
```

Exporting aggregated flows

```
ip flow-aggregation cache as|prefix|dest|source|proto
  enabled
  export destination x.x.x.x <udp-port>
```

Flows and Applications

Uses for Flow

- Problem identification / solving
 - Traffic classification
 - DoS Traceback (some slides by Danny McPherson)
- Traffic Analysis
 - Inter-AS traffic analysis
 - Reporting on application proxies
- Accounting
 - Cross verification from other sources
 - Can cross-check with SNMP data

Traffic Classification

- Based on Protocol, source and destination ports
 - Protocol identification (TCP, UDP, ICMP)
 - Can define well known ports
 - Can identify well known P2P ports
 - Most common use
 - Proxy measurement http , ftp
 - Rate limiting P2P traffic

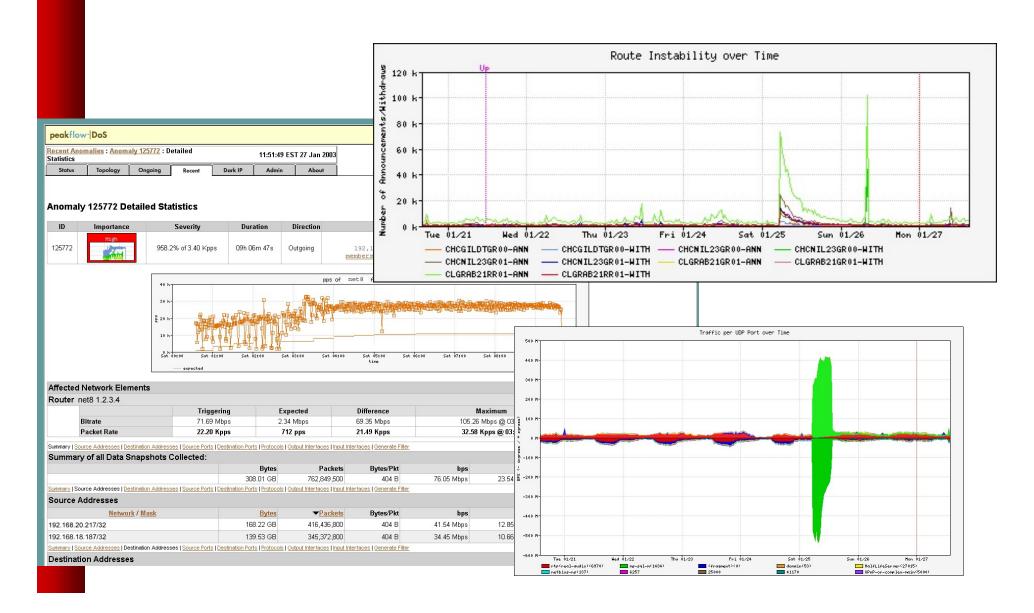
Traceback: Flow-based*

- Trace attack by matching fingerprint/signature at each interface via passive monitoring:
 - Flow data (e.g., NetFlow, cflowd, sFlow, IPFIX)
 - Span Data
 - PSAMP (Packet Sampling, IETF PSAMP WG)
- Number of open source and commercial products evolving in market
- Non-intrusive, widely supported

Flow-based Detection*

- Monitor flows (i.e., Network and Transport Layer transactions) on the network and build baselines for what normal behavior looks like:
 - Per interface
 - Per prefix
 - Per Transport Layer protocol & ports
 - Build time-based buckets (e.g., 5 minutes, 30 minutes, 1 hours, 12 hours, day of week, day of month, day of year)

Detect Anomalous Events: SQL "Slammer" Worm*



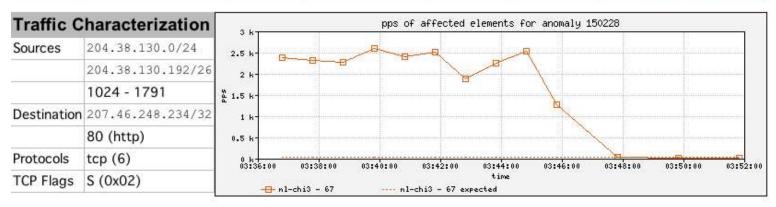
Flow-based Detection (cont)*

- Once baselines are built anomalous activity can be detected
 - Pure rate-based (pps or bps) anomalies may be legitimate or malicious
 - Many misuse attacks can be immediately recognized, even without baselines (e.g., TCP SYN or RST floods)
 - Signatures can also be defined to identify "interesting" transactional data (e.g., proto udp and port 1434 and 404 octets(376 payload) == slammer!)
 - Temporal compound signatures can be defined to detect with higher precision

Flow-based Commercial Tools...*

Anomaly 150228 Get Report: PDF XML

ID	Importance	Duration	Start Time	Direction	Type	Resource
150228	High 130.0% of 2 Kpps	17 mins	03:34, Aug 16	Incoming	Bandwidth (Profiled)	Microsoft 207.46.0.0/16 windowsupdate.com



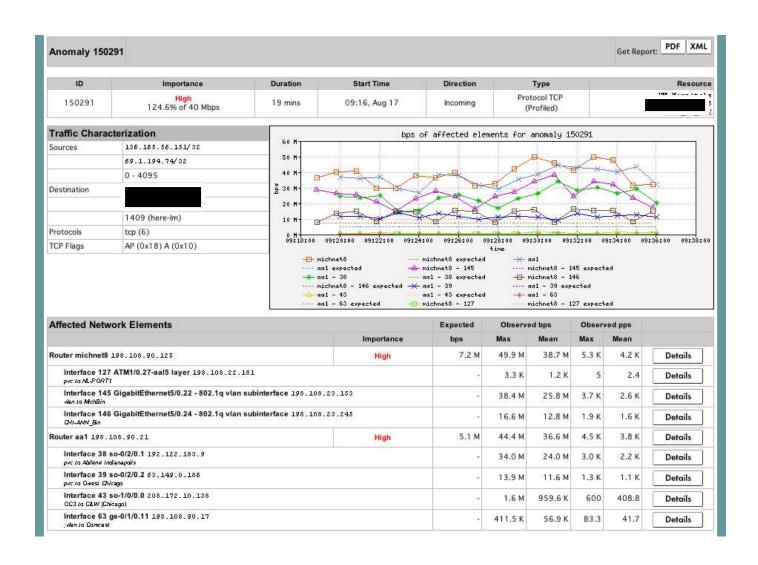
Affected Network Elements		Expected	Observed bps		Observed pps		
	Importance	e pps	Max	Mean	Max	Mean	
Router nl-chi3 198.110.131.125	High		12.5				
Interface 67 at-1/1/0.14 pvc to WMU		26	832 K	563.1 K	2.6 K	1.7 K	Details

Anomaly Comments

Commercial Detection A Large Scale DOS attack*



Traceback: Commercial*



Commercial Traceback: More Detail*



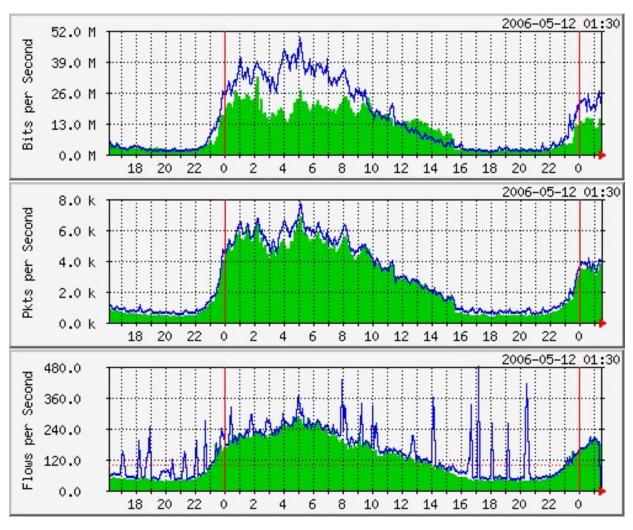
Traffic Analysis

- Can see traffic based on source and destination AS
 - Source and destination AS derived through the routing table on the router
 - Introduces the need to run full mesh BGP at IXPs as well as transit and peering
 - Source and destination prefix based flows can be collected and plotted against external prefix to ASN data

Accounting

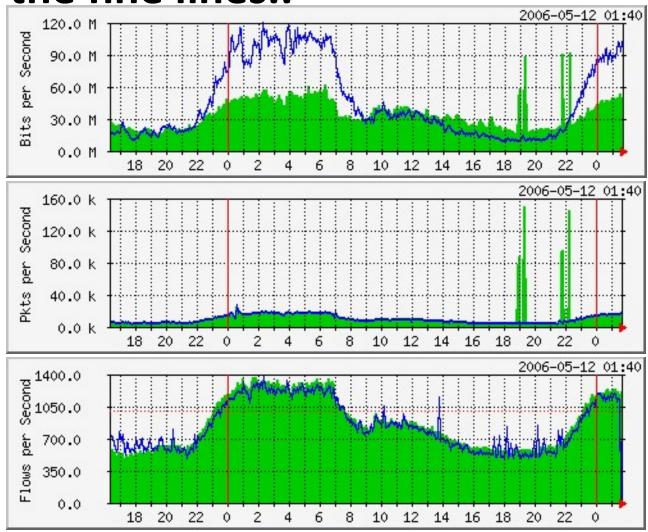
 Flow based accounting can be a good supplement to SNMP based accounting.

SNMP and Flows



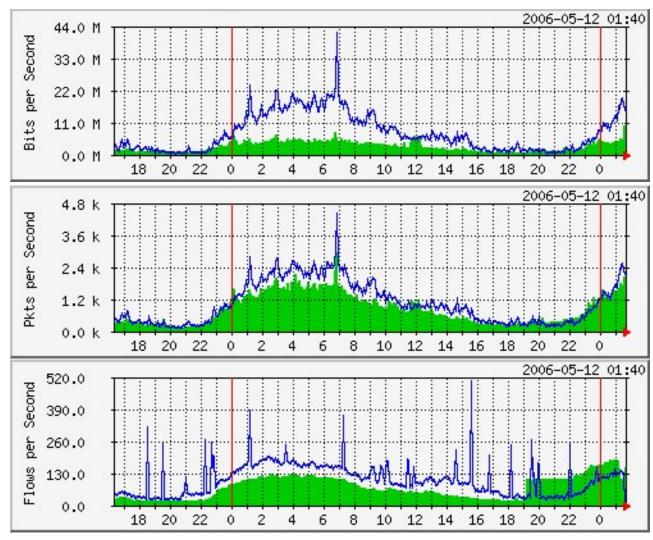
Data Courtesy AARNET, Australia and Bruce Morgan

See the fine lines...



Data Courtesy AARNET, Australia and Bruce Morgan

SNMP and Flows



Data Courtesy AARNET, Australia and Bruce Morgan

What Next

- IPFIX (IP Flow Information Exchange)
 - To make the flow format uniform and make it easier to write analysis tools
 - http://www1.ietf.org/html.charters/ipfix-charter.html
 - Requirements for IP Flow Information Export (RFC 3917)
 - Evaluation of Candidate Protocols for IP Flow
 Information Export (IPFIX) (RFC 3955)

References

- flow-tools: http://www.splintered.net/sw/flow-tools
- NetFlow Applications
 - http://www.inmon.com/technology/netflowapps.php
- Netflow HOW-TO
 http://www.linuxgeek.org/netflow-howto.php
- IETF standards effort: http://www.ietf.org/html.charters/ipfix-charter.html

References

- Abilene NetFlow page http://abilene-netflow.itec.oar.net/
- Flow-tools mailing list: flow-tools@splintered.net
- Cisco Centric Open Source Community http://cosi-nms.sourceforge.net/related.html

References

- http://ensight.eos.nasa.gov/FlowViewer/
- http://nfsen.sourceforge.net/
- http://www.netflowdashboard.com/

Questions?